

Covenant's Performance

AAA. Atayero, PhD

20 April 2020



Impact RankingsI Methodology 2020

RESEARCH

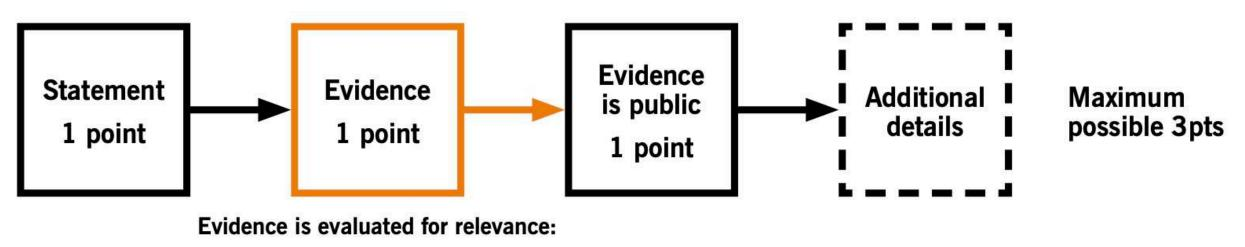
- All research metrics are measured against a keyword search of the *Scopus dataset*.
- Only documents that are directly related to the SDG are evaluated.
- The current keyword search terms for each SDG can be accessed from the following links:

	SDG	Link (copy and paste into your browser)
1	No Poverty	bit.ly/SDG1keywords
2	Zero Hunger	bit.ly/SDG2keywords
3	Good Health and Well-Being	bit.ly/SDG3keywords
4	Quality Education	bit.ly/SDG4keywords
5	Gender Equality	bit.ly/SDG5keywords
6	Clean Water and Sanitation	bit.ly/SDG6keywords
7	Affordable and Clean Energy	bit.ly/SDG7keywords
8	Decent Work and Economic Growth	bit.ly/SDG8keywords
9	Industry, Innovation and Infrastructure	bit.ly/SDG9keywords
0	Reduced Inequalities	bit.ly/SDG10keywords
1	Sustainable Cities and Communities	bit.ly/SDG11keywords
2	Responsible Consumption and Production	bit.ly/SDG12keywords
.3	Climate Action	bit.ly/SDG13keywords
4	Life Below Water	bit.ly/SDG14keywords
15	Life On Land	bit.ly/SDG15keywords
6	Peace, Justice and Strong Institutions	bit.ly/SDG16keywords



Impact Rankings Methodology 2020

EVIDENCE



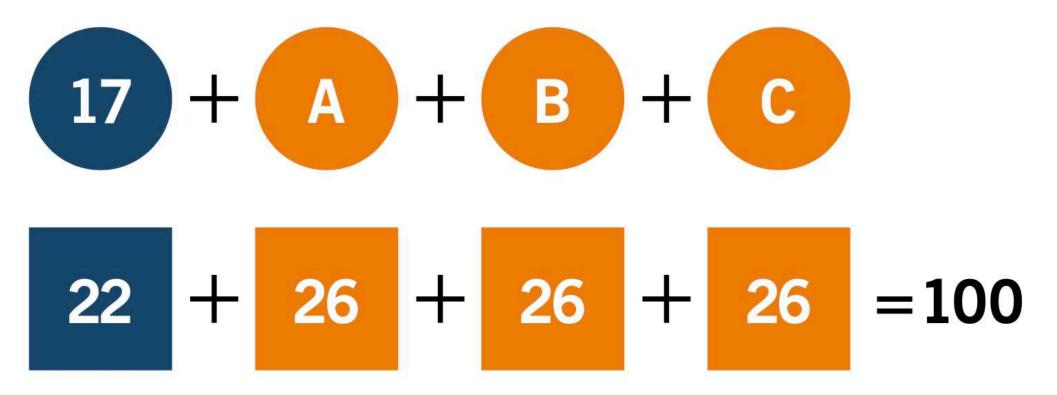
1 pointspecific0.5 pointgeneral0 pointnot relevant



Impact Rankings Methodology 2020

CALCULATING OVERALL SCORE

- SDG 17: 22%
- Top three SDGs: each 26%



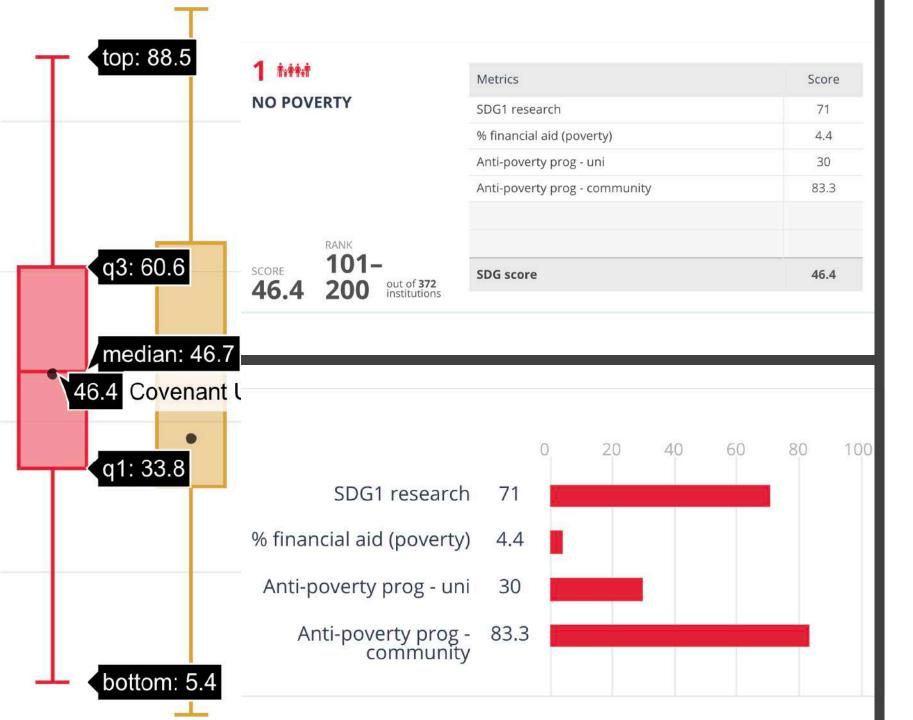


Covenant's Performance: By SDGs

OVENANT UNILA







No Poverty

SDG

Covenant University RANKED 101–200 FOR SDG1: NO POVERTY







Q3: 63.8 CARE SDG2 research 67.5 Student Hunger 16.7 % grads in agriculture 0 National hunger 58.3 SCORE ST.8 SCORE 37.8	q3: 63.8 SCORE 37.8 RANK 200 D0 101- 200 <	top: 94.9	2 👑	Metrics	Score
Main agriculture 0 National hunger 58.3 Score 101- 200 out of 290 institutions Store 37.8	% grads in agriculture 0 National hunger 58.3 G3: 63.8 101- 37.8 506 score 37.8 SD6 score 37.8 median: 49.8 50.3 50.3 (1: 31.4) 2 2 ZERO HUNGER SD62 research 67.5 0		ZERO HUNGER	SDG2 research	67.5
q3: 63.8 SCORE 101- 58.3 SCORE 101- SDG score 37.8	Mational hunger 58.3 Mational hunger 58.3 G3: 63.8 SCORE 101- 37.8 200 out of 290 institutions 5DG score 37.8 Median: 49.8 Mational hunger 58.3 37.8 37.8 37.8 37.8 Median: 49.8 Mational hunger 505 score 37.8 37.8 37.8 37.8 Median: 49.8 Mational hunger SDG score 37.8 37.8 37.8 37.8 Median: 49.8 Mational hunger SDG score 37.8 37.8 37.8 37.8 Mational hunger SDG score 37.8 37.8 37.8 37.8 37.8 Median: 49.8 SCORE SCO			Student Hunger	16.7
q3: 63.8 SCORE 101- 37.8 200 out of 290 institutions 37.8	G3: 63.8 CORE 101- 200 SDG score 37.8 SDG score 37.8 37.8 37.8 Median: 49.8 - - - G1: 31.4 2 2 0 20 40 60 80 100 SDG2 research 67.5 -			% grads in agriculture	0
Q3: 63.8 SCORE 101- 37.8 200 out of 290 institutions SDG score 37.8	q3: 63.8 101- 37.8 101- 200 out of 290 institutions 306 score 37.8 • 37.8 200 institutions Image: score scor			National hunger	58.3
	q1: 31.4 2 40 60 80 100 ZERO HUNGER SDG2 research 67.5 100	q3: 63.8	SCORE 101–	SDG score	37.8

Zero Hunger

SDG

Covenant University RANKED 101–200

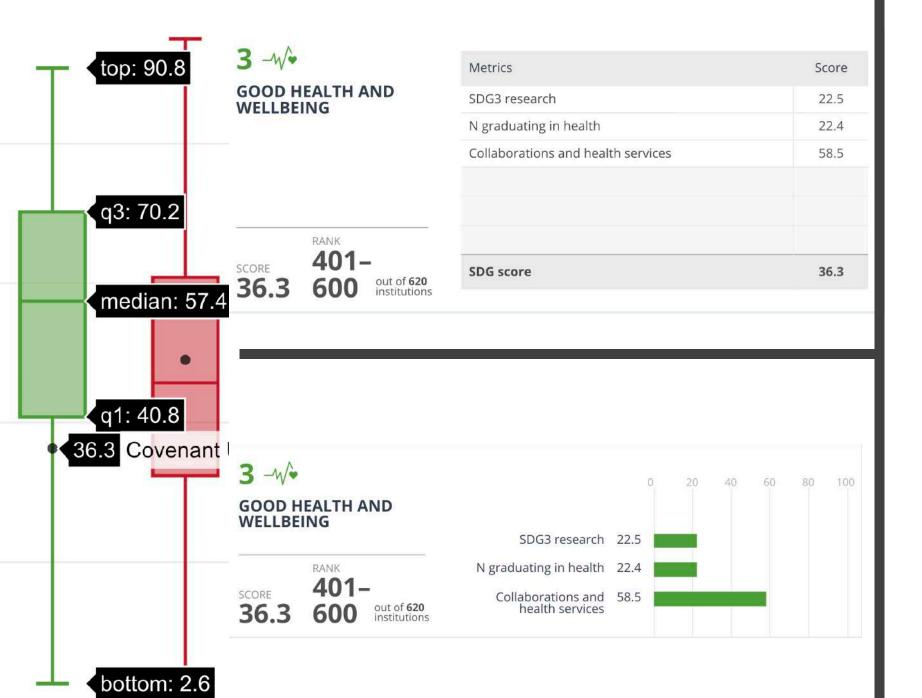
FOR SDG2: ZERO HUNGER





bottom: 1.1





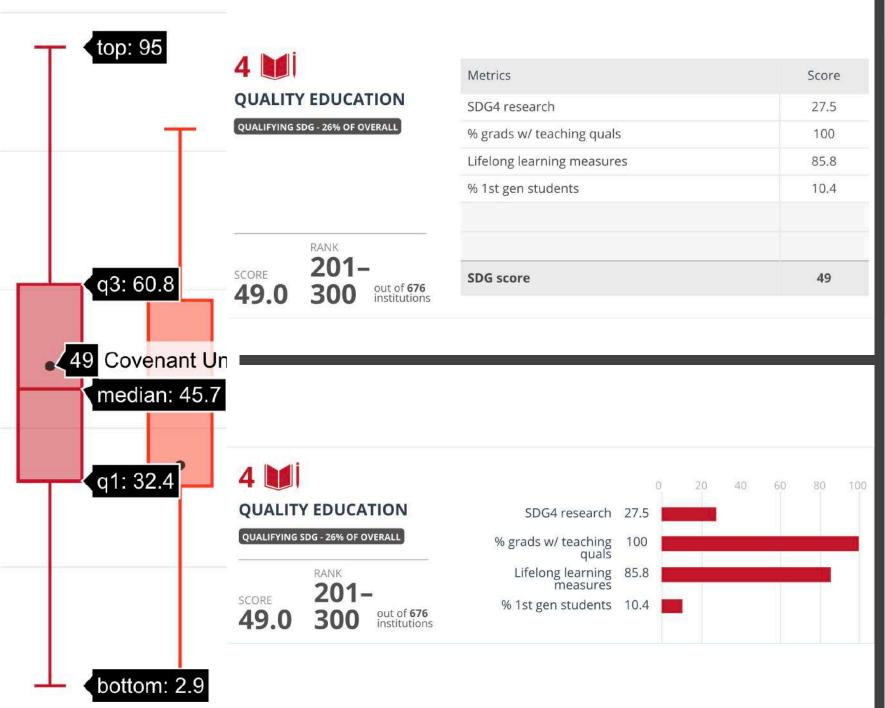
SDG Good Health and Well-being

Covenant University RANKED 401–600 FOR SDG3: GOOD HEALTH AND WELL-BEING









SDG Quality Education

Covenant University RANKED 201–300







top: 83.2 5 Stop Sender Equality	Metrics SDG5 research % 1st gen female students Student access measures % senior female academic % women receiving degre	es	Score 47.9 0 62.2 15.3 38.9
q3: 58.5 SCORE 301- 400 out of 547 institutions median: 43.5	Women's progress measu	res	35.3 34.7
• 34.7 Covenant L • 131.7 5 € GENDER EQUALITY	SDG5 research % 1st gen female students Student access measures % senior female academics	0 62.2	60 80
bottom: 3.2	% women receiving degrees Women's progress measures		

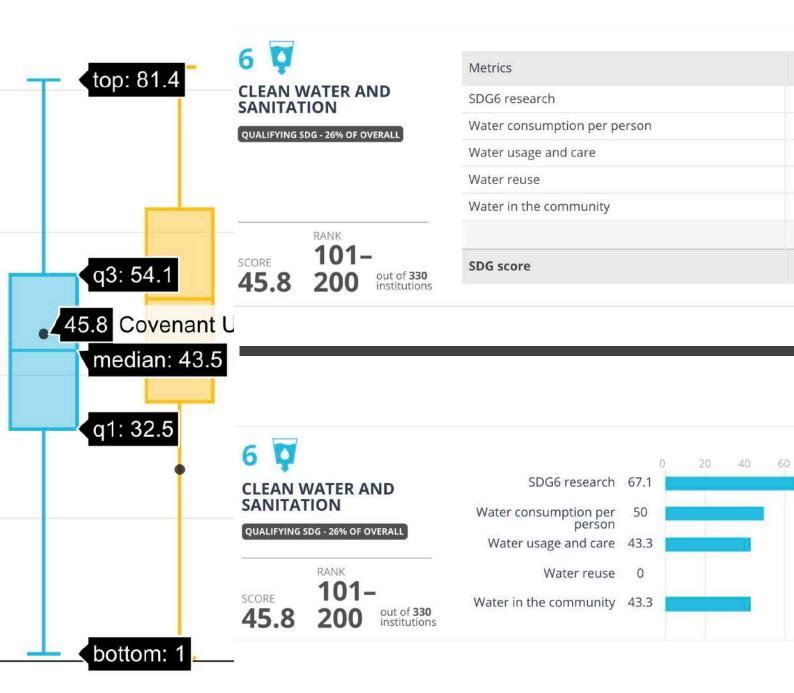


Covenant University RANKED 301–400











Score

67.1

50

43.3

0

43.3

45.8

80

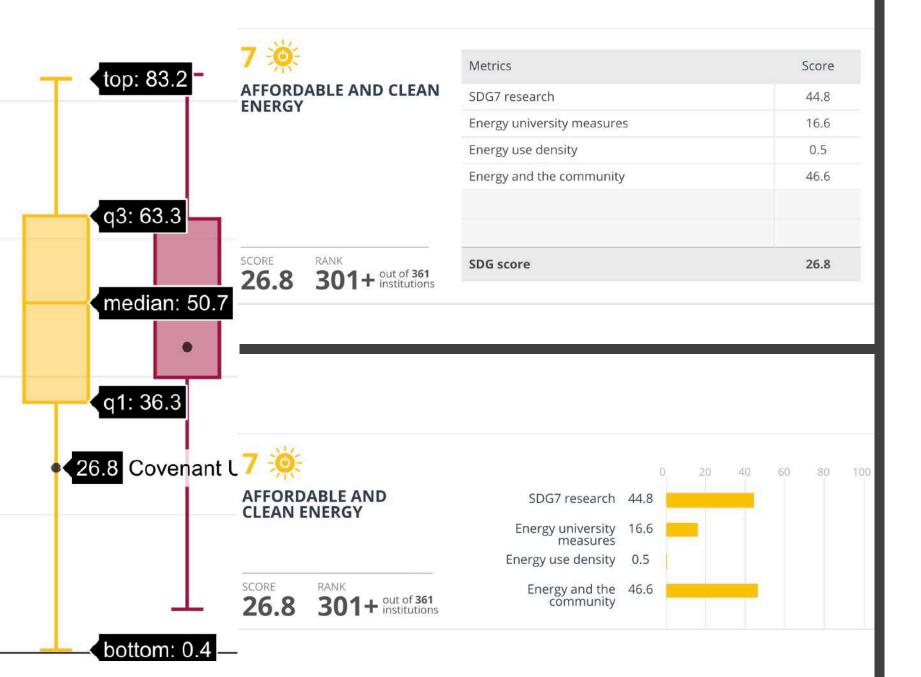
Covenant University RANKED 101–200

FOR SDG6: CLEAN WATER AND SANITATION











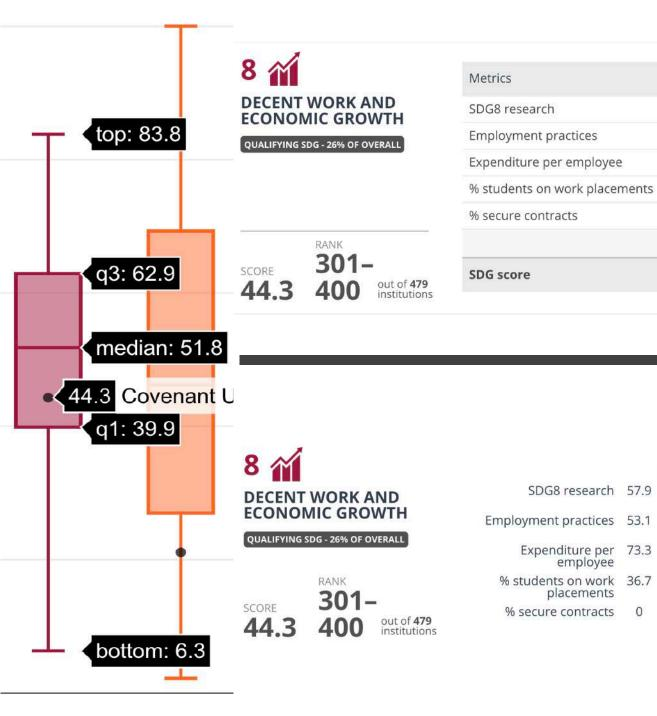
Covenant University RANKED 301+

FOR SDG7: AFFORDABLE AND CLEAN ENERGY









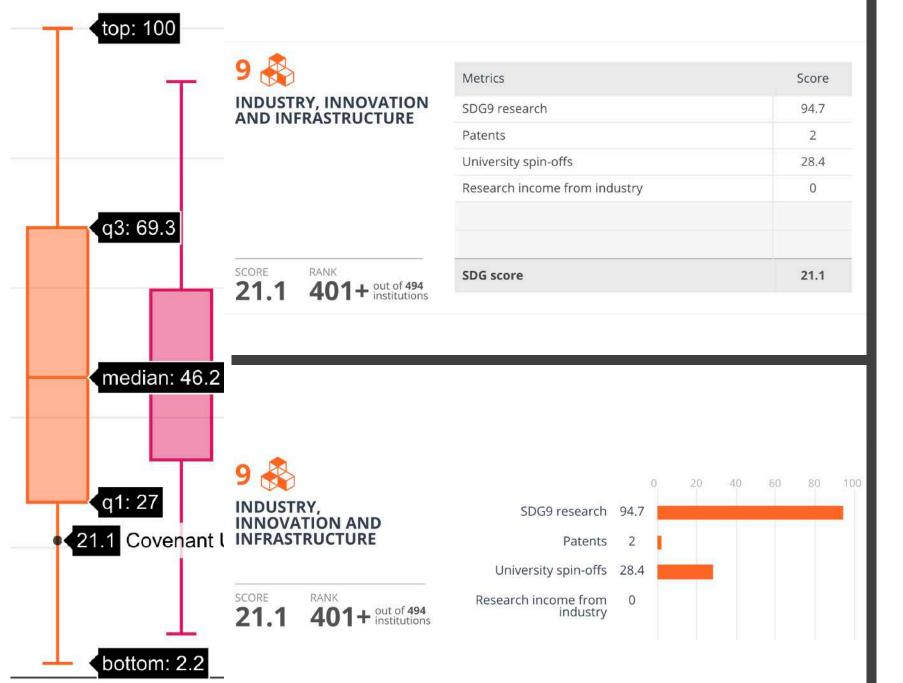


Covenant University RANKED 301-400 FOR SDG8: DECENT WORK AND ECONOMIC GROWTH











Covenant University RANKED 401+

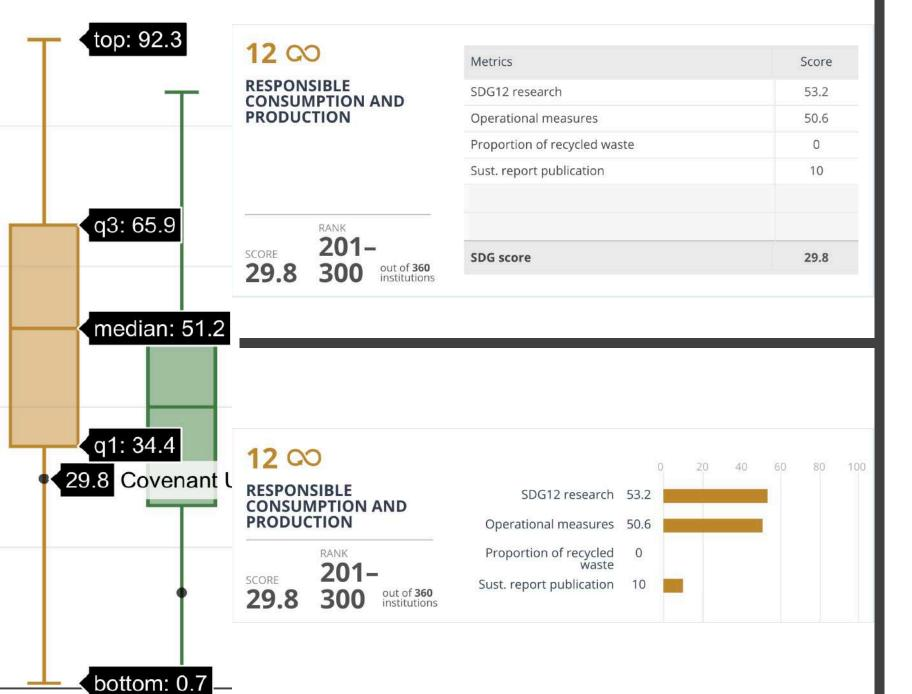
FOR SDG9: INDUSTRY, INNOVATION AND INFRASTRUCT







Responsible Consumption and Production



spg 122 Responsible Consumption and Production

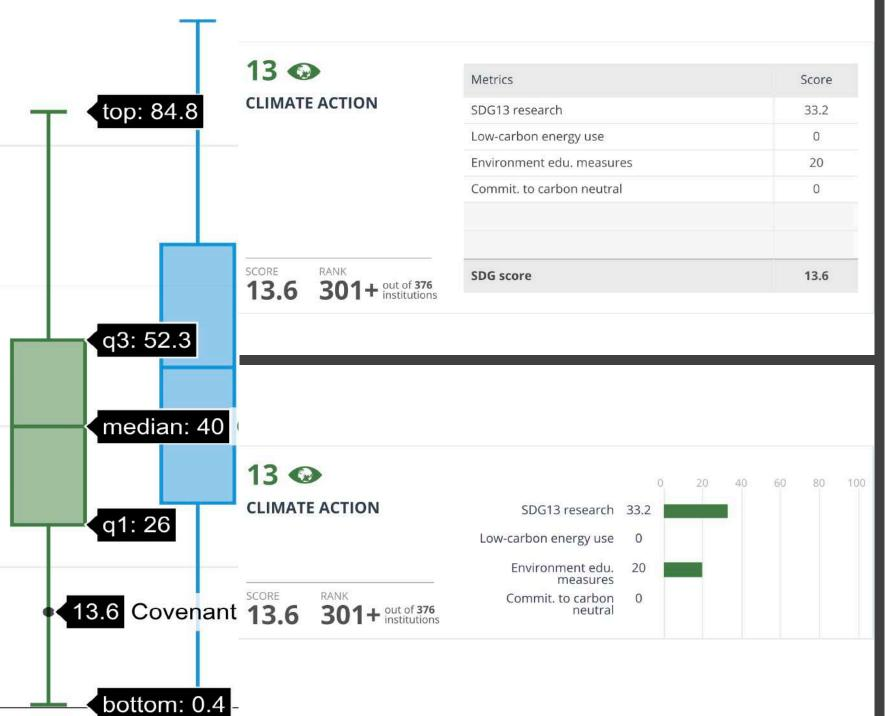
Covenant University RANKED 201–300

FOR SDG12: RESPONSIBLE CONSUMPTION AND PRODUC









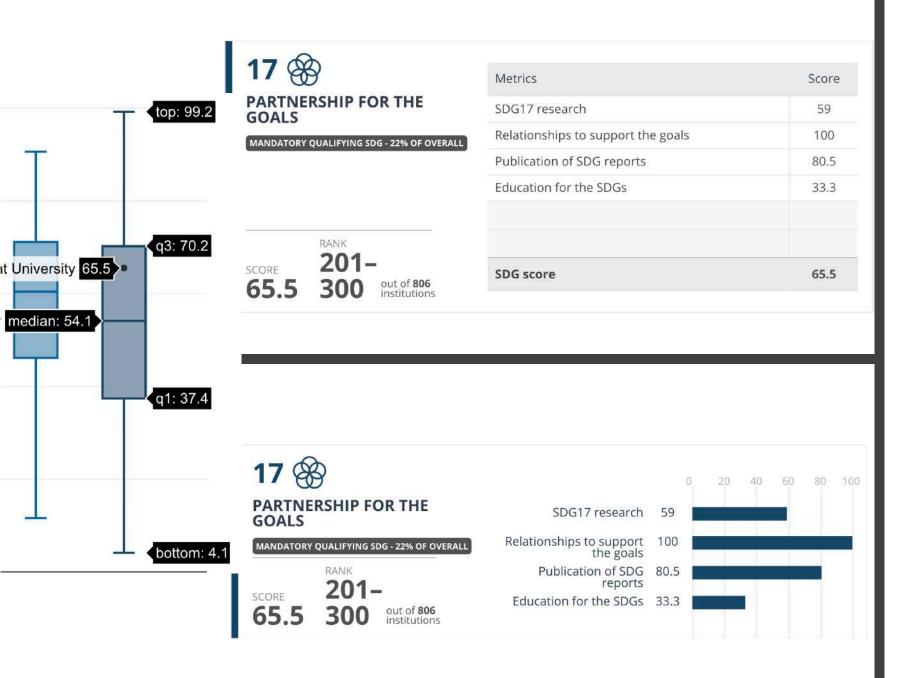


Covenant University RANKED 301+ FOR SDG13: CLIMATE ACTION











Covenant University RANKED 201–300 FOR SDG17: PARTNERSHIPS FOR THE GOALS











VIVERSITY



SDG 9 INDUSTRY, INNOVATION AND INFRASTRUCTURE TOP 300

JNIVERSITY











SDG 11 SUSTAINABLE CITIES AND COMMUNITIES **TOP 201**+













SDG 16 PEACE, JUSTICE AND STRONG INSTITUTIONS **TOP 200**



SDG 17 PARTNERSHIPS FOI THE GOALS **TOP 301**+







NKINGS SDG3 GOOD HEALTH AND WELL-BEING























SDG8 DECENT WORK AND ECONOMIC GROWTH 2020 TOP 400







SDG12 RESPONSIBLE CONSUMPTION AND

IMPACT

PRODUCTION 2020 TOD 200



SDG13 CLIMATE ACTION

1PAC1

SDG17 PARTNERSHIPS FOR THE GOALS 2020 TOP 300

