Design and Development of a University Portal for the Management of Final Year Undergraduate Projects

¹Abdulkareem Ademola, ²Adeyinka Adewale, ³Dike U. Ike

^{1,2,3} Department of Electrical and Information Engineering, Covenant University, Ota, Nigeria.

ABSTRACT

Processes associated with undergraduate final year projects have always been a manual process which requires a lot of paperwork and could sometimes be a cumbersome and tiring task for the personnel in charge. The manual process sometimes leads to time wasting, impeding of project work because the student carrying out the project work is not able to update the lecturer on the level of execution of the project. Also due to unavailability of a content management system or repository, duplicity of previously carried out final year projects is experienced. It could be sensed by the project supervisors or the personnel in charge that this particular project has been done but where is the proof? Where is the system that out rightly bounces the topic back when the student puts it forward or bring forth a list of projects that has keywords present in the chosen project topic? This project work therefore, eliminates or reduces the error of allowing a student to carry out a project that has been done before as well as cutting down on the cost and time required by the student to produce a quality technical report. It also helps to prevent the forgery of signatures usually experienced during the final clearance stage of the students after the conclusion of the project work. During the clearance stages, the completed stages will be noted by the computer until the final stage of the clearance stage is completed and the print button can be clicked upon by the student to bring forth the completed clearance form. In this work, we developed an intranet portal platform that can integrate all the processes above into one system.

Keywords: Final year project, intranet, platform, portal, Management system

1.0 INTRODUCTION

Over the years, portals have become popular in the information system community. A web portal is seen as a special internet (or intranet) site designed to act as a gateway to give access to other sites. A portal aggregates information from multiple sources and makes that information available to various users. It provides a gateway not just to sites on the web but to all network accessible resources. It offers centralized access to all relevant content and applications [1]. Although there exists so many definitions of the web portal from various perspectives, a common ground to the description of the portal is a single, personalized interface through which users access all information resources in a secure, consistent and customisable manner [2]. Portals connect users not only with everything they need but also with every one they need and provide all the tools they need to work together [4]. Portals were projected to turn the web from institutioncentric repository of information to a dynamic user-centric collection of everything useful to the person in a particular role and this is projection has been realized [3]. Portals have these days become of interest in higher-education institutions. University portals integrate campus-specific information and activities which is stored in the campus electronic vaults such as databases, file systems and existing application systems, with unstructured data (text) from on and off campus [4]. Portal technology is used as a tool to enhance institutional efficiency and productivity. The portal is seen as a system to get ourselves (institutions) organized to better form lifelong impressions [5]. It enables university information system users to communicate with the university information sub-systems securely. Most universities especially in developed countries are either developing or purchasing portal solutions for their needs. Been employed in a smaller setting or department, it can be used to automate processes and also enable communication and interaction. Interaction is defined as a reciprocal action or influence [6] or a way of communication or relation between persons [7] .Interaction underlines that in the education portal concept, learning is not just about covering content and it is not technology alone [8]. Communication in an education portal environment involves teachers, students and supporting administrative staff. The portal can provide its users with easier access to information as well as with information that is more relevant to them. Lack of or delayed communication can hamper progress and slow down the rate at which work is done. The setting up of a portal, to aid communication is a good step in the educational sector, as physical presence is not mandatory to be able to pass across message, data, information, documents or verify paperwork carried out by students. One of the solutions or functions provided by the portal is an automated and paperless system. Processes which would

have been done manually and resulted in the use of paper circulation, is now been made efficient by the adoption of the portal system.

2.0 OVERVIEW OF THE SYSTEM

The system is a portal used for the automation of the processes associated with the management of final year projects in the department of Electrical and Information Engineering, Covenant University, Nigeria. The processes start from the allocation of project supervisors to students down to the final clearance of the student after the project defence. The processes to be automated are outlined below.

- Allocation of project supervisors to student.
- Interface where students can check who their respective supervisors are and the various supervisors being able to check which students have been allocated to them for supervision.
- Communication Avenue between the students and project supervisor.
- Communication Avenue between the student, project supervisor and project co-ordinator.
- Uploading of the Initial project report to the various supervisors by students.
- Uploading of final project report to the repository by students.
- Clearance of the students after final year project defence

A Use Case Diagram of the system that displays the relationship between actors and use cases is shown in Fig. 1.

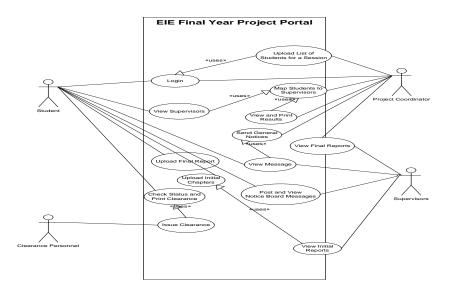


Fig 1: A Use-Case diagram describing the EIE final year project management portal

In the figure above, we have four actors and fourteen use cases. The four actors in this use case diagram are the project co-ordinator, students, project supervisors, and the clearance personnel. The project co-ordinator logs into the portal to upload the list of the final year students in the department and the current lecturers, he runs the program that maps students to the lecturers that will supervise them, he also communicates with both the lecturers and the students on any information as regards final year projects. The students log into the portal to check who their project supervisors are, communicate as regards the project topic and its implementation with their project supervisor, upload the soft copies of their project report so they can be corrected by the project supervisor, upload the final soft copy of the project report after the project defence and print their clearance form which is given to show that the student has submitted the necessary things. The project supervisor logs into the portal to know the students that has been allocated to him for supervision, checks the repository to see

if the submitted project topic by the student has been researched upon or implemented before, and communicates with them as regards their project topic, report and implementation. The clearance personnel logs in to clear the students as they submit the necessary equipment which include the project hardware or software, hard copy project report, soft copy project report and borrowed laboratory tools.

A class diagram in the UML is a type of static structure diagram that describes the structure of a system by showing the system's classes, their attributes, operations (or methods) and the relationships between the classes. The classes in a class diagram represent both the main objects and or interactions in the application and the objects to be programmed. In the class diagram these classes are represented with boxes which contain three parts. The upper part holds the name of the class, the middle part contains the attributes of the class and the bottom part gives the methods or operations the class can take or undertake.

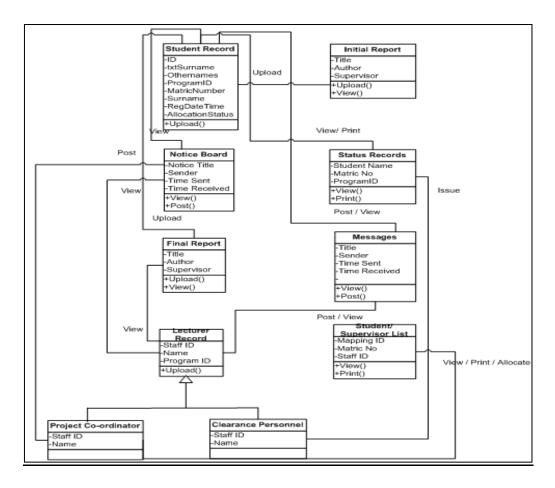


Figure 3: Class Diagram for the EIE Final Year Project Portal.

3.0 SOFTWARE DEVELOPMENT OF THE SYSTEM

3.1 CODING IMPLEMENTATION

The implementation of this project involved majorly coding/ programming of the various interfaces. We have the project co-ordinator, supervisor, student and the clearance personnel interfaces. Each represented a particular module. In each of the modules, we have sub modules. Codes are written for each of the sub modules, there exist both a.aspx page and .aspx.cs page. These pages stand for a page written with asp.net and an asp.net page with a code behind language of c-sharp. There exist a master page which contains the features that are common to every module; this includes the various banners and side bars, which are seen on all of the pages. Codes were written for the master page too. Described below are the programming languages employed in this project and the various functions they carried out in the actualization of the project.

3.2 HYPERTEXT MARKUP LANGUAGE (HTML)

HTML was employed in the front end design of the portal; its tags were used alongside the ones provided by ASP.NET. Cascading style sheets were also employed. Below is a Screenshot of the HTML codes employed in designing a part of the home page.



Fig. 4: Screenshot of the HTML codes employed in programming a section of the home page.

3.3 ASP.NET

ASP.NET which stands for active server pages dot net was employed as the server scripting language. It was used to create the dynamic web pages which make up the portal. It was engaged in the back-end design of this project. It helped to supply server controls which includes the HTML server controls (traditional HTML), web server controls (New ASP.NET tags) and the Validation Server Controls (for input validation). Most of the controls in ASP.NET were employed in this project. It provided security by use of the Login control (which provides login functionality), LoginStatusControl (to control the login status), the LoginName control (to display the current user name), a LoginView control, to provide different views depending on login status etc. We have master pages that allow you to create a consistent look and behaviour for all the pages. The master page provides a template for other pages, with shared layout and functionality. The master page defines placeholders for the content, which can be overridden by content pages. The output page is a combination of the master page and the content page. When users request the content page, ASP.NET merges the pages to produce output that combines the layout of the master page with the content of the content page. Below is a Screenshot of the codes that programmed a part of the master page for this project.

Student/ViewUpdatedReport.aspx Student/ViewUpdatedReport.aspx.cs / MasterPage.master* MasterPage.master.cs Supervisor/ViewStentReport.aspx.cs Supervisor/ViewStudentReport.aspx	
ient Objects & Events v (No Events)	
Kå Master Language="C‡" AutoEventWireup="true" CodeFile="WasterPage.master.cs" Inherits="WasterPage" \$>	
html FUBLIC "-//W3C//DTD XHTML 1.0 Transitional//EN" "<u http://www.w3.org/TR/xhtml1/DTD/xhtml1-transitional.dtd"> @{html xmlns=" <u>http://www.w3.org/1999/xhtmu</u> ">	
<head id="Head1" runat="server"></head>	
<pre><meta content="text/html; charset=utf-8" http-equiv="Content-Type"/></pre>	
ġ <title></td><td></td></tr><tr><td>Project Portal</td><td></td></tr><tr><td></title> link rel="stylesheet" type="text/css" href ="styles/PortalPagestyles.css" />	
<pre>G <script type="text/javascript"></pre></td><td></td></tr><tr><td>//Contents for menu 1</td><td></td></tr><tr><td>war menul=new Array()</td><td></td></tr><tr><td><pre>menu1[0]=' Upload Student List'</pre></td><td></td></tr><tr><td>menul[1]='<a href="<u>http://www.devasp.net</u>">Upload Lecturer List'</td><td></td></tr><tr><td>//Contents for menu 2, and so on</td><td></td></tr></tbody></table></script></pre>	

Fig. 5: A Screenshot displaying the codes for a part of the master page of the portal

3.4 C-SHARP LANGUAGE (C#)

C# was employed as the programming language for the code behind file. It was used to write the codes in the event handlers for the various events employed in the web pages and the portal as a whole. It was also used in writing subroutines for the various methods employed in the web pages. Examples of some of the methods, out of the numerous methods present in the project, in which it was employed, include; the Page_Load, getReportUrl, getReportText, btnSave_Click, btnSave_Click, btnUploadTheFile_Click, btnAllocate_OnClick, btnSave_Click, btnUploadTheFile_Click etc. It alongside ASP.NET and Microsoft SQL serve as the backbone languages and packages employed in the implementation of the portal.

Below is a Screen shot displaying a section of the codes written for one of the web pages.

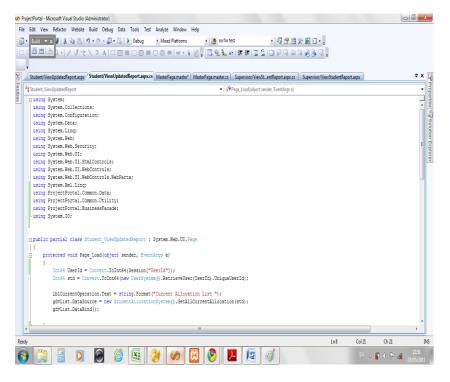


Fig. 6: Screenshot displaying a section of the codes written for one of the web pages.

3.5 MICROSOFT SQL SERVER 2005

Allocation Record, Project Store record, Student Record, Supervisor Record, Users Record, and Notice Board Record.

This is the relational database management server that is used in the portal. It stores data in the form of tables. It is made of the following tables: Lecturers Record, Project

Below are screen shots of the database and contents

k Microsoft SQL Server Management Studio									
File Edit View Project Query Designer T	ools	Window Cor	mmunity Help						
😫 New Query 👔 📸 📸 🙀 💕 🖃	01) 🔟 📴 🎉	· 🕂 🚽						
]_	-						
Object Explorer			s Table - dbo.Project	AH 11 7 11	1 D : 10	(T.I.) II. C.		Student ₹ ×	
	-		s Table - dbo.Project txtSurname	Othernames		MatricNumber	Surname		
		ID 168			DepartmentId			RegDateTime	
🛅 Keys 🔺)	_	NULL	IBIDUNNI	NULL	06CK04570	ADEGOKE	5/12/2011 1:05: 2	
Constraints		169	NULL	ABIODUN	NULL	06CK04569	ADEFIHAN	5/12/2011 1:05: 2	
⊞ ☐ Triggers ☐ Indexes		170	NULL	CORPORATE	NULL	06CK04568	ADEEKO	5/12/2011 1:05: 2	
⊞		171	NULL	OLUWADARA	NULL	06CK04632	SANUSI	5/12/2011 1:05: 2	
dbo.ProjectStore		172	NULL	CHIJIOKE	NULL	06CK04607	NWANKWO	5/12/2011 1:05: 2	
Columns		173	NULL	JESSICA	NULL	06CK04638	NWAOYO	5/12/2011 1:05: 2	
Id (bigint, not null)		174	NULL	OLUWAKEMI	NULL	06CK04639	AKOLA	5/12/2011 1:05: 2	
StudentId (bigint, not null)		175	NULL	ADE	NULL	06CK04577	TOKI	5/12/2011 1:05: 2	
Topic (varchar(1000), null)		176	NULL	AISHATU	NULL	06CK04633	ASIJE	5/12/2011 1:05: 2	
😠 🚞 Keys		177	NULL	CHRISTIANA	NULL	06CG03222	AWOKUNLEHIN	5/12/2011 1:05: 2	
🗉 🚞 Constraints		178	NULL	CHIAMAKA	NULL	06CK04635	OKABLIONYE	5/12/2011 1:05: 2	
		179	NULL	LEBI	NULL	06CK04655	OMOBOLADE	5/12/2011 1:05: 2	
Indexes		180	NULL	LAYI	NULL	06CK04579	OLABIYI	5/12/2011 1:05: 2	
General Statistics dbo.Student		181	NULL	SANDRA	NULL	06CK04655	ODEGHE	5/12/2011 1:05: 2	
Golumns									
P ID (PK, bigint, not null)		182	NULL	ADENIKE	NULL	06CK04667	AFOLAYAN	5/12/2011 1:05: 2	
the (rig eight; not null) the (rig eight; not null)	*	NULL	NULL	NULL	NULL	NULL	NULL	NULL N	
Othernames (varchar(50), null)									
DepartmentId (bigint, null)									
MatricNumber (varchar(50), ni									
Surname (varchar(50), null)									
RegDateTime (datetime, null)									
AllocationStatus (int, null)									

Fig. 7: Screenshot displaying the database application and the student table opened.

4.0 RESULTS

As described previously, four actors which include the project co-ordinator, project supervisor, the student and the clearance personnel will have access to the portals and the home pages or functionalities might defer with actor. Below

Username :	admin	
Password :	admin	
Button		

Fig. 8: Screenshot showing the Login page

4.2 PROJECT CO-ORDINATOR MODULE

4.2.1 HOME PAGE

are the Screen shots of the various interfaces of the working system pertaining to the different actors.

4.1 LOGIN PAGE

This page appears the same for all actors. It is the first page every actor meets on typing the URL of the portal

This is particular to the project co-ordinator. It is the first page he or she sees on logging into the portal

CONTRACT ON THE REAL	Covenant University PROJECT PORTAL Paradigm Shift in final year project management											
PROJECT HOME	UPLOAD STUDENTS	UPLOAD SUPERVISORS	NOTICE BOARD	ALLOCATION	SEARC	H PROJECT	LOG OUT					
						NAVIGATE Home Upload						
						Notice Boar	rd					
						Contact						
						ABOUT PO	RTAL PROJECT					

Fig. 9: Screenshot showing the Project Co-ordinator's homepage.

4.2.2 ALLOCATION PAGE

This page comes up when the project co-ordinator clicks on the *allocation* button.

No allocations have been made	yet
Unallocated Students :	ADEGOKE IBIDUNNI [06CK04570]
Unallocated Supervisors :	ENGR ADEMOLA, ABDULKAREEM

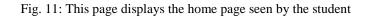
Fig. 10: Screenshot displaying the allocation page.

4.3 STUDENT MODULE

4.3.1 HOME PAGE

This is the page displayed after the student logs into the portal.

@	COVENANT PROJECT PO Paradigm Shift in	RTAL	B.			
STUDENT HOME	REPORT UPLOAD	NOTICE BOARD	CHECK ALLOCATION	SPORTED REPORT	FINAL REPORT	SEARCH PROJECT
					NAVIGA	UE.
					Home	
					Upload	
					Notice Bo	sand
					Allocation	5
					Contact	
					ABIOUTI	PORTAL PROJECT
					processe	al is to enable the s associated with final ects management to be



4.3.2 CHECK ALLOCATION PAGE

This is the page that is displayed when the student clicks on the *check allocation* button. This enables him or her to view his or her supervisor.

DENT HOM	E REPORT UPLOAD	NOTICE BOA	ARD CHECK ALLOCATION	UPD/	TED REPORT	FINAL REPORT	SEARCH PROJECT
Cu	rrent Allocation List						
	Student		Supervisor		Project Coo	rdinator	
	ADEGOKE IBIDUNNI [06	5CK04570]	ENGR ADEMOLA, ABDULKA	REEM			
						NAVIGA	TE
						Home	
						Upload	
						Notice Bo	ard

Fig. 12: Screenshot displaying the check allocation page.

4.3.3 REPORT UPLOAD PAGE

This is the page seen by the student when he or she clicks on the *report upload* button.

STUDENT HO	OME REPORT	UPLOAD NOT	ICE BOARD CHECK	ALLOCATION	UPDATED REPORT	FINAL REPORT	SEARCH PROJECT
	Select File :		Browse_		Upload		
						NAVIGA	TE
						Home	
						Upload	
						Notice Bo	ard
						Allocation	1
						Contact	
						1001171	
						ABOUT	PORTAL PROJECT
						processes	l is to enable the associated with final acts management to be

Fig. 13: Screenshot displaying the report upload page

4.4 **PROJECT SUPERVISOR MODULE**

4.4.1 HOME PAGE

This is page seen by the project supervisor when he or she logs into the portal.

Coversation	PROJ	ECT PORTAL m Shift in final ye					
HOME	VIEW STUDENT	NOTICE BOARD	UPDATE STUDENT REPORT	REPORT APPROVAL	SEARCH P	ROJECT	LOG OUT
						NAVIG	ATE
						Home	
						Upload	
						Notice E	Board
						Allocatio	n
						Contact	

¹Abdulkareem Ademola, IJECS Volume 2 Issue10 October,2013 Page No.2911-2020

Fig. 14: Screenshot displaying the home page seen by the project supervisor.

5.0 CONCLUSION

This project was aimed at designing and developing a portal for the management of the processes associated with undergraduate final year projects in the department of Electrical and Information Engineering (EIE) of Covenant University. The aim and objectives of this project has been actualized. Although there were challenges during the coding/ programming, but a way was discovered to solve them. The ultimate achievements are: the portal has been able to prevent the duplication/ replication of final year projects, it has been able to automate the allocation of supervisors to students, students are able to communicate with their supervisors and vice versa, student are able to upload their initial reports and the respective supervisors able to review and update the reports and send it back to them. Effective clearance of students is made possible because, students do not have access to the clearance paper until they have fulfilled all the requirements to be cleared. This system can be utilized in any institution of learning.

REFERENCES

[1] Web Portals: The new gateways to internet information and services by Arthur Tatnall (Victoria University, Australia).

[2] Educational portals: A way to get an integrated, user –centric university information system by Marko Bajec (University of Ljubljana, Slovenia).

[3] All about web portals; a homepage doth not a portal make by Howard Strauss.

[4] Boston College university-wide information portal: concepts and recommended course of action; Gleason, B.W (2000).

[5] Web portals and higher education;technologies to make it personal: Richard N Katz.

[6] The new international Webster's comprehensive dictionary of English Language.

[7] BBC English Dictionary.

[8] Educational Portal Strategy; Alf Neuman(University of Cologne, Germany), Henrik Hanke(University of Duisburg-Essen, Germany).